

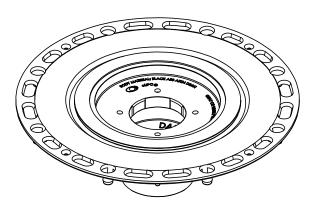


Figure 2. TOP VIEW

9179-BFA

Features

- Floating collar allows for 3/16" horizontal tile adjustments
- For use with liquid applied or fabric (e.g. Schluter -Kerdi) waterproof membranes
- Compatible with Schluter®-Kerdi-Shower-ST prefabricated shower tray
- ABS body with polyethylene fleece lined flange for secure bonding of waterproof membranes
 Dual outlet connection: 2" slip & 3" spigot
 Includes fleece sheet (polypropylene/polyethylene) to improve liquid membrane joint at drain



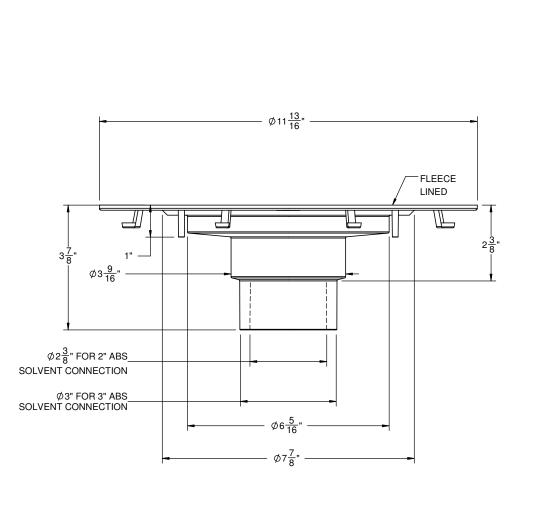


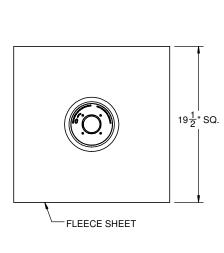
Codes/Standards Applicable

Specified model meets or exceeds the following:
• ASME A112.18.2/CSA B125.2

Figure 1. SIDE VIEW

ABS 2"/3"





ALL DIMENSIONS SHOWN TO NEAREST 1/16"