

<u>Steampunk Bay</u>™

2 HANDLE TUB OR SHOWER TRIM

Features

- Less head, arm, flange, and spout Requires rough-in (2-VR), sold separately All brass construction
- Over 30 finishes including 15 PVD finishes



TO-8506L **TO-8506WL** TO-8506BL



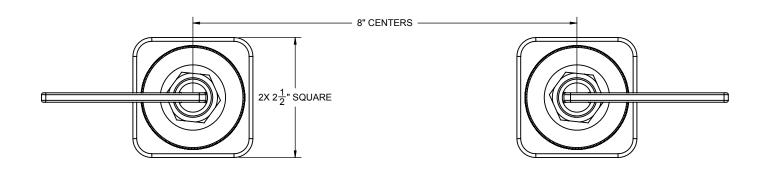
Codes/Standards Applicable

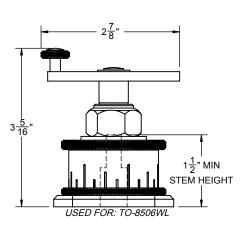
Product meets or exceeds the following:

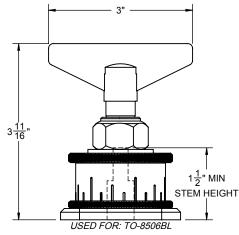
- ASME A112.18.1/CSA B125.1 ADA compliant (with lever handles)

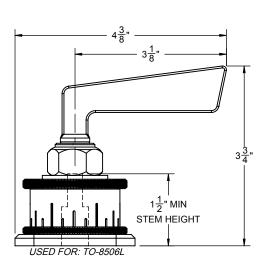
TO-8506L SHOWN











THROUGH-HOLE SPECIFICATIONS

RECOMMENDED <u>MAX</u> Ø 1-1/4" Ø1-3/8" Ø 1-1/2"