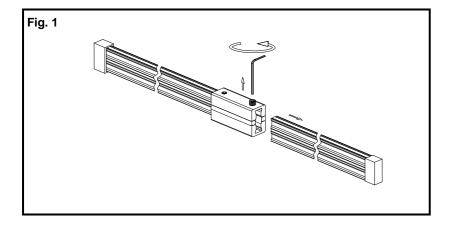
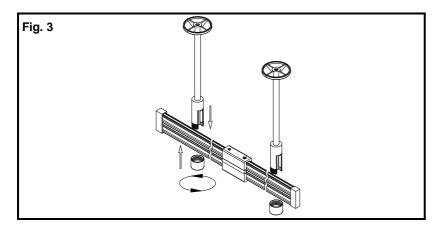
INSTALLATION INSTRUCTIONS

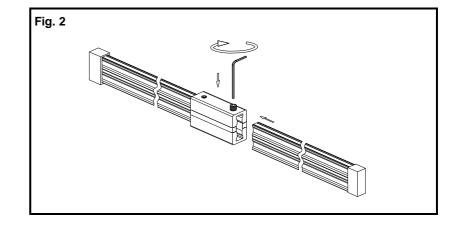
For Model # GKLR096



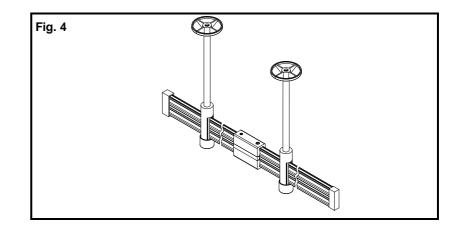
1. Unscrew the Allen Set Screws using the Allen Wrench provided.



3. Remove the Standoff Caps. Slide the Rail into the Standoff. While supporting the Rail, screw the Standoff Caps back onto each of the Standoffs.



2. Insert the ends of the Rail firmly into the Rail Joiners and then tighten the Allen Set Screws.



4. Your installation is now complete.



LA-1204E

IMPORTANT: FIXTURE SHOULD BE INSTALLED BY A QUALIFIED ELECTRICIAN TO ENSURE PROPER WIRING AND INSTALLATION.