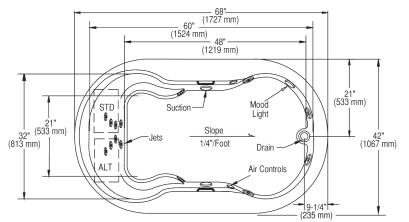
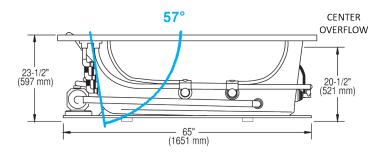
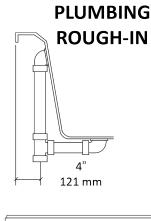
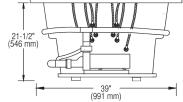
## 5078/5578 Hampton OV™ 68" x 42" x 23 ½" Swirl-way<sup>®</sup> Whirlpool and Bathtub









## NOTES:

1. Pump locations are shown for clarity.

2. Required pump motor access is 20" W x 15" H.

3. Measurements may vary 1/4" (+/-)

4. If a factory installed nailing flange is added to a

unit, add 1/8" to each side flanged.

 Removable apron is not available for this unit.
These dimensions are nominal and subject to change without notice.

SPECIFICATIONS			
Specification	Description	Specification	Description
Material	Acrylic, fiberglass reinforced	Warranty	Limited Ten Year
Construction	Self-contained, pre-plumbed whirlpool bath system mounted on a pre-leveled base	Water Capacity	60 gal. (min) 80 gal. (max)
Number of Jets	14	Shipping Weight	Whirlpool - 180 lbs
Floor Loading Weight	47 lbs. / sq.ft.		Bathtub - 160 lbs
ESSENTIALS PACKAGE		COMFORT PACKAGE	
Pump Motor	Single speed induction pump, 9 AMP	Pump Motor	Variable speed induction pump, 9 AMP
On/Off Control	One button on/off electronic keypad	On/Off Control	Multi-function electronic keypad
Electrical Requirements	One 120V, 20 amp GFCI dedicated circuit. Optional heater: separate 120 V, 20 amp dedicated circuit.	Electrical Requirements	Two separate 120 V, 20 amp dedicated circuits



MADE IN

Printed in U.S.A. 04/17 © Mansfield Plumbing Products, LLC Mansfield Plumbing Products • Customer Service Toll Free: 877-850-3060 • Fax 419-938-6234 Website: www.mansfieldplumbing.com • E-mail: custsrvs@mansfieldplumbing.com

##